Winged Garden

ALEXANDRA BORDALLO



Star Flower Quilt designed by: **Alexandra Bordallo**Quilt Size: **60" x 72" •** Skill Level: **Confident Beginner**



Free Pattern Download Available

Star Flower

Introducing Andover Fabrics new collection: **WINGED GARDEN** by Alexandra Bordallo Quilt designed by Alexandra Bordallo

Quilt finishes 60" x 72"

Stars made with simple half-square triangles result in this graphic quilt that relies on light and dark contrast for impact. This is a perfect size to snuggle under, and because of the easy-peasy piecing, you will be finished in no time at all.

Cutting Directions

Note: Read assembly directions before cutting patches. All measurements are cut sizes and include $\frac{1}{2}$ seam allowances. A fat $\frac{1}{2}$ is an $\frac{1}{2}$ x $\frac{20}{-22}$ cut. WOF designates the width of fabric from selvedge (approximately $\frac{4}{2}$ wide).

Cutting for ONE BLOCK

Fabric 1 (background):

Cut (4) corner squares 31/2"

Cut (4) squares 4" for HST

Fabric 2:

Cut (4) squares 4" for HST

Fabric 3:

Cut (4) squares 4" for HST

Cutting for Quilt

Fabrics B, E, H, J, M, N From each:

Cut (20) squares 4" for Half-Square Triangles (HST)

Cut (20) corner squares 31/2"

Fabrics A, C, D, F, G, K, L, O, P, Q From each:

Cut (20) squares 4" for HST

Fabric I

Cut (40) squares 4" for HST

Binding

Cut (7) strips 2½" x WOF for binding

Backing

Cut (2) lengths 42" x 70", pieced to fit quilt top with overlap on all sides

Fabric Requirements			
		Yardage	Fabric
Fabric A	blocks	fat ¼	1067-K
Fabric B	blocks	½ yard	1068-Y
Fabric C	blocks	fat ¼	1070-G
Fabric D	blocks	fat ¼	1071-E
Fabric E	blocks	½ yard	1071-T
Fabric F	blocks	fat ¼	1071-Y
Fabric G	blocks	fat ¼	1072-K
Fabric H	blocks	½ yard	1072-L
Fabric I	blocks	½ yard	1072-T
Fabric J	blocks	½ yard	1073-K
Fabric K	blocks	fat ¼	1073-0
Fabric L	blocks	fat ¼	1074-E
Fabric M	blocks	½ yard	1074-G
Fabric N	blocks	½ yard	1074-T
Fabric O	blocks	fat ¼	CS-10-Butter
Fabric P	blocks	fat ¼	CS-10-Coffee Bean
Fabric Q	blocks	fat ¼	CS-10-Faded
Binding		% yard	1073-K
Backing		4 yards	1067-L

Making the Quilt

- 1. The blocks are made with half-square triangles (HST). Referring to the cutting for one block, and the block diagrams, select 3 fabrics for each block. We suggest that you cut patches for one block at a time to keep the HST in order. Each block has 4 HST made with Fabrics 1 and 2, 4 HST made with Fabrics 1 and 3, and 4 HST made with fabrics 2 and 3. Note that each pair of 4" squares results in 2 HST.
- 2. The HST finish 3". Draw a diagonal line on the wrong side of the lightest 4" square of a pair from Step 1. With right sides together, position the marked square on top of the second 4" square. Stitch ¼" on each side of the diagonal line (Diagram 1). Cut apart on the drawn line. Press the seam allowance toward the darker fabric. Trim the HST to 3½" square. This results in 2 HST.

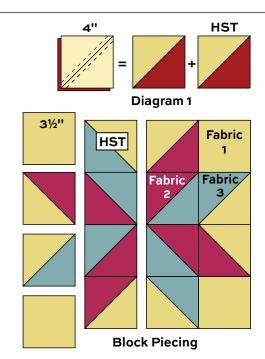
Star Flower Quilt

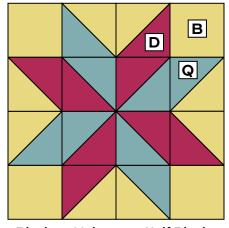
Make 4 of each color combination for this block (12 HST total). Referring to the Block Piecing diagram, arrange the HST and the 3½" corner squares in 4 rows. Stand back to be certain that the HST are rotated correctly. Once you are satisfied, join the HST and squares into rows, and then join the rows.

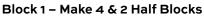
- **3.** Make 5 blocks of Blocks, 2, 4, and 6. Make 4 blocks and 2 half blocks of Blocks 1, 3, and 5. To make the half blocks, do not join the 2 halves of the fifth block.
- **4.** Referring to the Quilt Assembly, arrange and join the blocks and half blocks in 6 horizontal rows. Finally, join the rows.

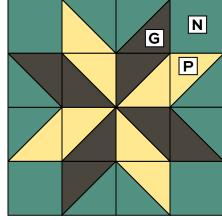
Finishing the Quilt

5. Layer the quilt with batting and backing and baste. Quilt in the ditch around patches. Bind to finish the quilt.

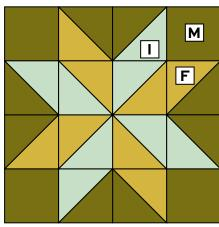




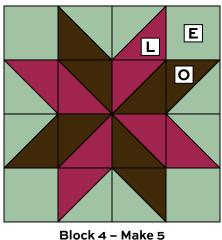




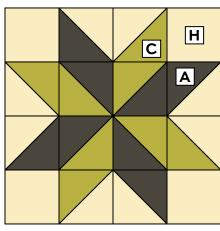
Block 2 - Make 5



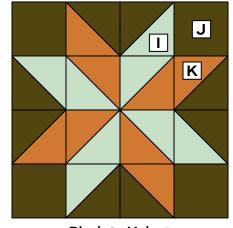
Block 3 - Make 4 & 2 Half Blocks




Block 4 - Make S



Block 5 - Make 4 & 2 Half Blocks



Block 6- Make 5



Quilt Assembly

Winged Garden Alexandra Bordallo



^{*}Indicates fabrics used in quilt pattern. Fabrics shown are 25% of actual size.



Free Pattern Download Available

1384 Broadway, 24th Floor, New York, NY 10018 Tel. (800) 223-5678 • andoverfabrics.com